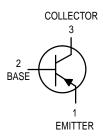
Amplifier Transistors PNP Silicon



MAXIMUM RATINGS

Rating	Symbol	BC 212	BC 213	BC 214	Unit	
Collector-Emitter Voltage	VCEO	-50	-30	-30	Vdc	
Collector-Base Voltage	Vсво	-60	-45	-45	Vdc	
Emitter-Base Voltage	VEBO	-5.0			Vdc	
Collector Current — Continuous	IC	-100			mAdc	
Total Device Dissipation @ T _A = 25°C Derate above 25°C	PD	350 2.8			mW mW/°C	
Total Device Dissipation @ T _C = 25°C Derate above 25°C	PD	1.0 8.0		Watts mW/°C		
Operating and Storage Junction Temperature Range	T _J , T _{Stg}	-55 to +150			°C	

THERMAL CHARACTERISTICS

Characteristic	Symbol	Max	Unit
Thermal Resistance, Junction to Ambient	$R_{\theta JA}$	357	°C/W
Thermal Resistance, Junction to Case	$R_{\theta JC}$	125	°C/W

ELECTRICAL CHARACTERISTICS (T_A = 25°C unless otherwise noted)

Characteristic		Symbol	Min	Тур	Max	Unit
Collector-Emitter Breakdown Voltage (I _C = -2.0 mAdc, I _B = 0)	BC212 BC213 BC214	V(BR)CEO	-50 -30 -30	_ _ _	_ _ _	Vdc
Collector-Base Breakdown Voltage (I _C = -10 μA, I _E = 0)	BC212 BC213 BC214	V(BR)CBO	-60 -45 -45	_ _ _	_ _ _	Vdc
Emitter-Base Breakdown Voltage ($I_E = -10 \mu Adc, I_C = 0$)	BC212 BC213 BC214	V(BR)EBO	–5 –5 –5	_ _ _	_ _ _	Vdc
Collector–Emitter Leakage Current (V _{CB} = -30 V)	BC212 BC213 BC214	ICBO	_ _ _	_ _ _	–15 –15 –15	nAdc
Emitter–Base Leakage Current (V _{EB} = -4.0 V, I _C = 0)	BC212 BC213 BC214	I _{EBO}		_ _ _	–15 –15 –15	nAdc

BC212,B BC213 BC214



BC212,B BC213 BC214

ELECTRICAL CHARACTERISTICS ($T_A = 25^{\circ}C$ unless otherwise noted) (Continued)

Characteristic		Symbol	Min	Тур	Max	Unit
ON CHARACTERISTICS						
DC Current Gain ($I_C = -10 \mu Adc$, $V_{CE} = -5.0 \text{ Vdc}$)	BC212 BC213 BC214	hFE	40 40 100	_ _ _	_ _ _	_
$(I_C = -2.0 \text{ mAdc}, V_{CE} = -5.0 \text{ Vdc})$	BC212 BC213 BC214		60 80 140	_ _ _	— — 600	
$(I_C = -100 \text{ mAdc}, V_{CE} = -5.0 \text{ Vdc})(1)$	BC212, BC214 BC213		_	120 140	_ _	
Collector-Emitter Saturation Voltage (I _C = -10 mAdc, I _B = -0.5 mAdc) (I _C = -100 mAdc, I _B = -5.0 mAdc)(1)		VCE(sat)	_ _	-0.10 -0.25	— -0.6	Vdc
Base-Emitter Saturation Voltage (I _C = -100 mAdc, I _B = -5.0 mAdc)		V _{BE(sat)}	_	-1.0	-1.4	Vdc
Base–Emitter On Voltage (I _C = -2.0 mAdc, V _{CE} = -5.0 Vdc)		VBE(on)	-0.6	-0.62	-0.72	Vdc
DYNAMIC CHARACTERISTICS						
Current-Gain — Bandwidth Product (I _C = -10 mAdc, V _{CE} = -5.0 Vdc, f = 100 MHz)	BC212 BC214 BC213	fT	_ _ _	280 320 360	_ _ _	MHz
Common–Base Output Capacitance (V _{CB} = -10 Vdc, I _C = 0, f = 1.0 MHz)		C _{ob}	_	_	6.0	pF
Noise Figure (IC = -0.2 mAdc, VCE = -5.0 Vdc,	BC214	NF			2	dB
$R_S = 2.0 \text{ k}\Omega$, $f = 1.0 \text{ kHz}$) ($I_C = -0.2 \text{ mAdc}$, $V_{CE} = -5.0 \text{ Vdc}$, $R_S = 2.0 \text{ k}\Omega$, $f = 1.0 \text{ kHz}$, $f = 200 \text{ Hz}$)	BC212, BC213		_	_	10	
Small–Signal Current Gain (IC = -2.0 mAdc, VCE = -5.0 Vdc, f = 1.0 kHz)	BC212 BC213 BC214 BC212B	h _{fe}	60 80 140 200	_ _ _ _	 400	Ι

^{1.} Pulse Test: Tp 300 s, Duty Cycle 2.0%.

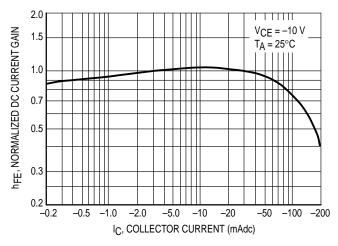


Figure 1. Normalized DC Current Gain

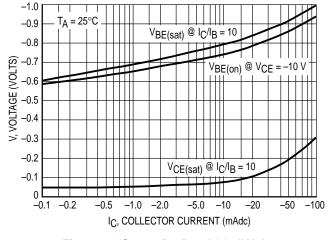


Figure 2. "Saturation" and "On" Voltages



Figure 3. Current-Gain — Bandwidth Product

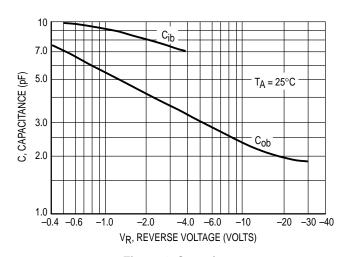


Figure 4. Capacitances

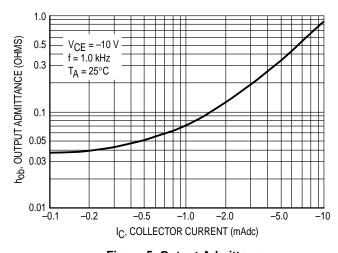


Figure 5. Output Admittance

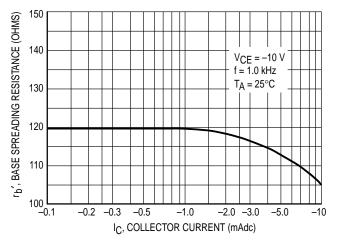
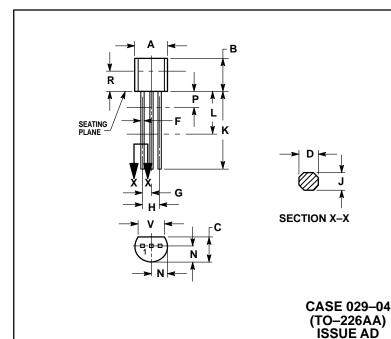


Figure 6. Base Spreading Resistance

PACKAGE DIMENSIONS



NOTES:

- DIMENSIONING AND TOLERANCING PER ANSI Y14.5M, 1982.
- CONTROLLING DIMENSION: INCH.
 CONTOUR OF PACKAGE BEYOND DIMENSION R IS UNCONTROLLED.
- DIMENSION F APPLIES BETWEEN P AND L. DIMENSION D AND J APPLY BETWEEN L AND K
 MINIMUM. LEAD DIMENSION IS UNCONTROLLED IN P AND BEYOND DIMENSION K MINIMUM.

	INC	HES	MILLIMETERS		
DIM	MIN	MAX	MIN	MAX	
Α	0.175	0.205	4.45	5.20	
В	0.170	0.210	4.32	5.33	
С	0.125	0.165	3.18	4.19	
D	0.016	0.022	0.41	0.55	
F	0.016	0.019	0.41	0.48	
G	0.045	0.055	1.15	1.39	
Н	0.095	0.105	2.42	2.66	
J	0.015	0.020	0.39	0.50	
K	0.500		12.70		
L	0.250		6.35		
N	0.080	0.105	2.04	2.66	
Р		0.100		2.54	
R	0.115		2.93		
V	0.135		3 43		

STYLE 17:

PIN 1. COLLECTOR 2.

BASE
 EMITTER

Motorola reserves the right to make changes without further notice to any products herein. Motorola makes no warranty, representation or guarantee regarding the suitability of its products for any particular purpose, nor does Motorola assume any liability arising out of the application or use of any product or circuit, and specifically disclaims any and all liability, including without limitation consequential or incidental damages. "Typical" parameters can and do vary in different applications. All operating parameters, including "Typicals" must be validated for each customer application by customer's technical experts. Motorola does not convey any license under its patent rights nor the rights of others. Motorola products are not designed, intended, or authorized for use as components in systems intended for surgical implant into the body, or other applications intended to support or sustain life, or for any other application in which the failure of the Motorola product could create a situation where personal injury or death may occur. Should Buyer purchase or use Motorola products for any such unintended or unauthorized application, Buyer shall indemnify and hold Motorola and its officers, employees, subsidiaries, affiliates, and distributors harmless against all claims, costs, damages, and expenses, and reasonable attorney fees arising out of, directly or indirectly, any claim of personal injury or death associated with such unintended or unauthorized use, even if such claim alleges that Motorola was negligent regarding the design or manufacture of the part. Motorola and (M) are registered trademarks of Motorola, Inc. Motorola, Inc. is an Equal Opportunity/Affirmative Action Employer.

How to reach us:

USA/EUROPE: Motorola Literature Distribution; P.O. Box 20912; Phoenix, Arizona 85036. 1-800-441-2447

MFAX: RMFAX0@email.sps.mot.com - TOUCHTONE (602) 244-6609 INTERNET: http://Design-NET.com

JAPAN: Nippon Motorola Ltd.; Tatsumi-SPD-JLDC, Toshikatsu Otsuki, 6F Seibu-Butsuryu-Center, 3-14-2 Tatsumi Koto-Ku, Tokyo 135, Japan. 03-3521-8315

HONG KONG: Motorola Semiconductors H.K. Ltd.; 8B Tai Ping Industrial Park, 51 Ting Kok Road, Tai Po, N.T., Hong Kong. 852-26629298



